
ALUMINIUM BED lacquered Br.

Bruno Fattorini

2004



A bed with a 57 cm high headboard, "plain contour" without panel.

Frame

Anodized aluminium frame, gloss painted white, black, red.

Sizes

Widths range from one metre to 210 cm, with a fixed length: 210 cm.

Headboard height (57 cm) is not modifiable. Special sizes for slats and frame both in length and width are available, in multiples of 10 cm with a longer lead time.

Special sizes both in length and width require a longer lead time and a 30% extra charge on the next regular size up.

As to length only, the extra charge stands at 15% on the price of the ordered dimension. For lead time, please contact our Sales Department.

Maximum possible length 220 cm (slats usable length 210 cm).

Bed height: 30 cm, unmodifiable.

Slat bases

The slat base is not included in the bed price. Slat bases are described and priced from page 6.6 to 6.8.


Single slat bases may be combined in a double-bed structure using the special aluminium-painted steel support bar.

For further information about specs, please refer to pricelist, section 8 tables of materials/colours.



bed sizes cm	slat sizes cm
100 x 210	90 x 200
150 x 210	140 x 200
160 x 210	150 x 200
170 x 210	160 x 200
180 x 210	170 x 200
190 x 210	180 x 200
210 x 210	200 x 200

1997



Beds in various versions:

- sommier
- with headboard: 57 cm high, "plain contour" without panel.
- sommier with canopy (canopy in height 210 cm):

Frame

Frame in natural anodized aluminium. Finish in polished aluminium available as an option for the version with 57 cm high headboard and for the canopy version of the sommier.

Sizes

Widths range from one metre to 210 cm, with a fixed length: 210 cm. Unmodifiable heights of headboards: 30 or 57 cm.

Special sizes for slats and frame are available, in multiples of 10 cm, except for canopy versions.

Special sizes both in width and in length require a longer lead time and a 30% extra charge on the next regular size up.

As to length only, the extra charge stands at 15% on the price of the ordered dimension. For lead time, please contact our Sales Department.

Maximum available length 220 cm (slats usable length 210 cm).

Bed height: 30 cm, unmodifiable.

Slat bases

The slat base is not included in the bed price. Slat bases are described and priced from page page 6.6 to 6.8.

Single slat bases may be combined in a double-bed structure using the special aluminium-painted steel support bar.

For further information about specs, please refer to pricelist, section 8 tables of materials/colours.







bed sizes	slat sizes	
cm	cm	
100 x 210	90 x 200	
150 x 210	140 x 200	
160 x 210	150 x 200	
170 x 210	160 x 200	
180 x 210	170 x 200	
190 x 210	180 x 200	
210 x 210	200 x 200	

slats


MDF Italia SLAT BASES

The frame is in natural, 30x40 mm steel tubing, welded at right angles and finished with aluminium paint.

Compared to the bed frame, the base lies 10 mm lower.

All slat bases are self-supporting, and are available in a fixed position version, with a reclining headboard, or with reclining headboard and footboard.

The reclining headboard has six positions: 15°, 20°, 29°, 36°, 43°, 50°.



The footboard has 4 positions: 7°, 12°, 16°, 20°. The slats are made of 8 mm thick beech ply. All slat frames may be fitted with fixed slats or slats that are individually self-adjusting (length 68 mm) or adjusting in pairs (length 38 mm). The slats tilt and adjust because they are mounted on flexible joints (they can change position both horizontally and vertically). They thus allow the mattress and base to adjust perfectly to the needs of the body and mattress.

Single slat bases may be combined in a double-bed structure using the special aluminium-painted steel support bar.


Custom-made slat bases are available. For both length and width extra charge of 30% on the ordered dimension, for length only 15%.

Slat bases up to a max. of 100cm in width have one single set of slats; with larger sizes they come with two sets of slats.

element	dims
slats, non-reclining	70x200
-	75x200
	80x200
	85x200
	90x200
	100x200
	140x200
	150x200
	160x200
	170x200
	180x200
	200x200
slats, reclining headboard and	70x200
footboard	75x200
Clat bases with realising bandboard	80x200
Slat bases with reclining headboard and slat bases with reclining	85x200
headboard and footboard shall be	90x200
used preferably with a two-season latex mattress.	100x200
man man ooo.	140x200
	150x200

SINGLE SLAT BASES (up to a max. of 100 cm in width)

Fixed position



No. slats


fixed 14

individually

self-adjusting 15

self-adjusting pair 26

Slat bases with reclining headboard



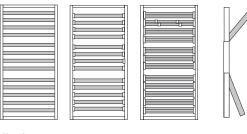
No. slats

fixed 13

individually self-adjusting 13

self-adjusting pair 26

Slat bases with reclining headboard and footboard



No. slats

fixed 13

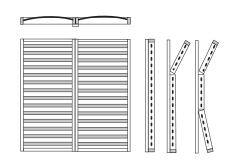
individually self-adjusting 14 self-adjusting pair 24

SLAT BASES FOR DOUBLE OR QUEEN SIZE BEDS

Double set of slats

with widths over 100cm

Flanked single slat bases



fixed-position slats



individually self-adjusting slats



self-adjusting pair slats

ACCESSORIES

MATTRESSES

MDF Italia offers 4 kinds of mattress in 10 different widths.

The standard length is 2 m. On request, special-length mattresses are available (190 or 210 cm).

Orthopaedic sprung mattress (H 18/20 cm)

Orthopaedic mattress with biconical springs in 2.2 mm tempered phosphatized steel. Filled with carded white cotton (1300 gr/sqm). Cover in 100% cotton fabric, sanitized.

Two-season orthopaedic sprung mattress (H 18/20 cm)

Orthopaedic mattress with biconical springs in 2.2 mm tempered phosphatized steel. Filling: wool for winter side, in white carded cotton for summer side. Cover in 100% cotton, sanitized.

Novolatex mattress (H 17 cm)

One-piece polyurethane Novolatex with two different densities 35 o 50 kg/cubic m Filled with:

- for summer side, carded white cotton together with a layer in polyester fibre
- for winter side, white wool together with a layer in polyester fibre

Cover in 100% white cotton, sanitized. The cover is easily removable and requires dry cleaning. Thanks to its special characteristics 'Novolatex' adapts perfectly to the body shape. Two versions available:

- medium density for weights to 80 kg.
- high density for weights over 80 kg, at an extra charge of +8%

Latex foam mattress (H 17 cm)

Latex foam mattress structured using cells of varying diameters, which are larger in the areas requiring lower performances (head and feet) and smaller in the central part of the mattress (back). This allows the mattress to support the body perfectly. The cells, which are open and interconnected, guarantee a free circulation of air.

Filled with:

- for summer side, carded white cotton together with a layer in polyester fibre
- for winter side, white wool together with a layer in polyester fibre.

Cover in 100% white cotton, sanitized, easy to remove, dry cleaning required.

dims
70x200
75x200
80x200
85x200
90x200
100x200
140x200
150x200
160x200
170x200
180x200
200x200

ACCESSORIES

Elements matching with MDF Italia Beds collection:

• Cabinets 09

Three drawers unit in white, with base on castors or stand.

Inmotion

Free-standing or hanging cabinet storage units, W53 cm, matt lacquered white or matt black ash finish.

Flow Low table

Round coffee tables with a central leg painted in aluminium with top in black or white resin, available in different sizes.

K table

Square tables with top in ceramic and frame in painted steel, available in different sizes and colours.







