## Molteni & C

## LOW-WAVE— HANNES WETTSTEIN 2007

**1**—



An essential upholstered bed with a fresh look – the fabric model has a soft quilted cover; the sides of the leather model have an original pattern of tiny holes (optional, specify on Order). Low-Wave is available with two different headboards: fixed or with a reclining inside part. The crosspieces connecting the guides of the bed can support single or divided slatted bases, and the height of the base can be adjusted. This bed is available with 4 feet or with 2 feet and 2 feet with wheels, to be specified when placing the Order, always in the shiny chrome finish. The feet with the wheels are mounted at the headboard side, the wheels don't modify the design of the foot.

DATASHEET

REGISTERED DESIGN

1.2015

Dimensions in millimeters and inches. The right to discontinue and make changes is reserved. This information is based on the latest product information available at the time of printing.

LOW-WAVE— HANNES WETTSTEIN

#### **FINISHES**

#### **COVERS**

fabric - leather, completely removable.

The fabric versions are quilted. The leather versions are not quilted but can be with or without side micropiercing.

Available in fire-resistant version (TB117 and BS5852).

FEET FINISH shiny chrome

### Molteni & C

#### **TECHNICAL INFORMATION**

#### **STRUCTURE**

Made of solid wood and multi-layered wooden panels upholstered with shaped polyurethane and cover in double-layer velveteen.

**2**—

#### **HEAD REST**

Metallic framework with elastic straps upholstered with polyurethane covered in cold moulded foam. Cover in double-layer velveteen.

#### FFFT

Steel structure covered with polished and varnished plastic material. Supports in antiskid plastic.

#### INTERNAL CROSSPIECES

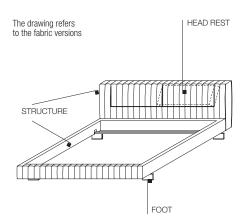
Varnished metal.

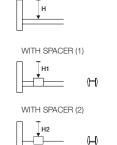
#### MATTRESS-BASE SPACER

Plastic.

#### EXTERNAL REMOVABLE SLIPCOVERS

(See enclosed label, referring to the specific slipcover).





WITHOUT SPACER

# MATTRESS-BASE SPACER

#### Mattress-base height adjustment

Without spacer H 115
With spacer (1) H1 95
With spacer (2) H2 75

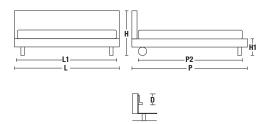
#### DATASHEET

REGISTERED DESIGN

1.2015

#### LOW-WAVE— HANNES WETTSTEIN 2007

#### **DIMENSIONS**



OUTER DIMENSIONS			INNER DIMENSIONS		
L	P	H	L1	P2	D
Width	Length	Height	Width	Length	Space for
<b>1800</b> 70 7/8"	<b>2300</b> 90 1/2"	<b>860</b> 33 7/8"	<b>1600</b> 63"	<b>2000</b> 78 3/4"	insertion of the slatted base
<b>1900</b> 74 3/4"	standard model	114	1700 66 7/8"	standard model	<b>75</b> 3"
<b>2000</b> 78 3/4"	2400 94 1/2" on request	H1 Bed base	<b>1800</b> 70 7/8"	2100 70 7/8" on request	<b>95</b> 3 3/4"
QS <b>1800</b> 70 7/8"	<b>2350</b> 92 1/2"	height	QS <b>1550</b> 61"	<b>2050</b> 80 3/4"	<b>115</b> 4 1/2"
KS <b>2150</b> 84 5/8"	for QS/KS	<b>310</b> 12 1/2"	KS <b>1950</b> 76 3/4"	for QS/KS	

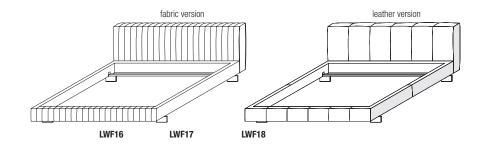
Depth of 2100 mm (82  $3/4\mbox{"})$  (inner measurement) is also available on LW16-LW17-LW18.

## Molteni & C

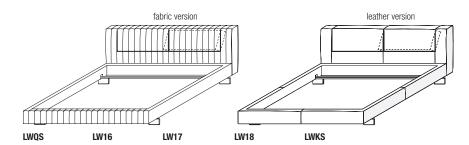
model with fixed headboard

beds taking a single slatted base or 2 individual slatted bases





model with headboard with reclining inside part beds taking a single slatted base or 2 individual slatted bases



DATASHEET

REGISTERED DESIGN

1.2015