Molteni & C

STRAND— RODOLFO DORDONI 2014

1-

1-



Strand is a series of elegant cupboards in which high-tech solutions go hand-in-hand with attentive use of assorted materials. Among the most significant: use of eucalyptus for the structure; an innovative book-style opening system hinged on cylindrical uprights at the sides; bronze glass shelves; bases in matt or glossy lacquer, eucalyptus or coloured and etched glass; doors in matt or glossy eucalyptus and 3D glass elements that either hide or magnify contents, thanks to led lighting concealed inside.

FEATURES

Cupboard with folding opening system available in three models. The glass doors are always made with transparent wavy pressed glass. The lighting system and internal drawer are optional.

DATASHEET

REGISTERED DESIGN

XII.2014

Dimensions in millimeters and inches. The right to discontinue and make changes is reserved. This information is based on the latest product information available at the time of printing.

STRAND— RODOLFO DORDONI

FINISHES

STRUCTURE

eucalyptus

matt lacquers colours in the Molteni colour range glossy lacquers colours in the Molteni colour range

WOODEN DOORS eucalyptus

glossy eucalyptus

matt lacquers colours in the Molteni colour range glossy lacquers colours in the Molteni colour range UPRIGHTS/FEET/GLASS DOOR FRAME

black chrome

SHELVES

bronzed glass th mm 8

INTERNAL BASE

matt lacquers colours in the Molteni colour range glossy lacquers colours in the Molteni colour range eucalyptus

coloured glass in the Molteni colour range etched coloured glass in the Molteni colour range

Molteni & C

TECHNICAL INFORMATION

STRUCTURE, BACK, WOODEN DOOR

Honeycombed panel covered with Eucalyptus veneer (Eucalyptus globulus) or melamine laminate facing painted in the colours of the Molteni range.

2—

DRAWER UNIT

Woodchip panel with Eucalyptus veneer (Eucalyptus globulus).

GLASS DOOR

Chromed brass section with tempered wavy pressed glass of thickness 4 mm.

STRUCTURAL BASE

Made of steel painted black with anodized aluminium track.

BASE WITH FINISH

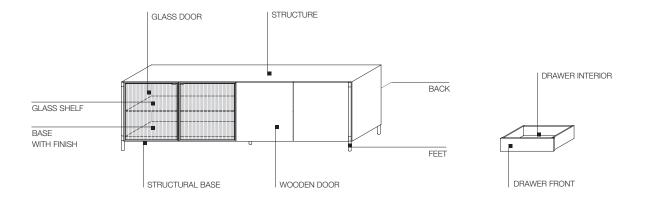
Woodchip panel covered with Eucalyptus veneer (Eucalyptus globulus) or melamine laminate facing painted in the colours of the Molteni range. In the glass version extra clear glass of thickness 4 mm painted in the colours of the Molteni range is applied.

GLASS SHELF

Bronzed tempered glass of thickness 8 mm.

FEET

Chromed metal adjustable feet.



DATASHEET

REGISTERED DESIGN

XII.2014

STRAND— RODOLFO DORDONI 2014

DIMENSIONS

Notes

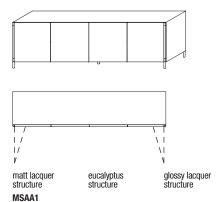
- No reductions of any type are possible.
- Pair of bases for internal finishing compulsory to be added to the cupboard.

cupboard

W 2463 D 563 H 730 W 97" D 22 1/8" H 28 3/4"

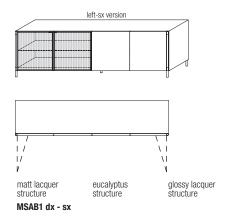
Molteni & C







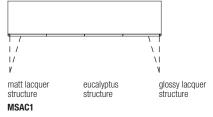
W 2463 D 563 H 730 W 97" D 22 1/8" H 28 3/4"



cupboard

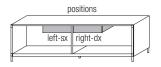
W 2463 D 563 H 730 W 97" D 22 1/8" H 28 3/4"





internal drawer (optional)

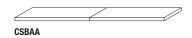
W 570 D 450 H 143 W 22 1/2" D 17 3/4" H 5 5/8"





CSCA1

pair of bases for internal finishing



lighting system with radio command module (optional)



DATASHEET


REGISTERED DESIGN

XII.2014

FINISHES

	MATT LACQUER/ OPEN GRAIN LACQUER	GLOSSY LACQUER	COLOURED GLASS	ETCHED COLOURED GLASS
CHALK WHITE	•	•	•	•
IVORY	•			
PEARL	•	•	•	•
SILICA	•	•	•	•
SAND	•	•	•	•
PLATINUM	•	•	•	•
DUNE	•	•	•	•
CLAY	•	•	•	•
DOLOMITE GREY	•	•	•	•
BORDEAUX	•	•	•	•
МОКА	•	•	•	•
ORANGE	•	•	•	•
MUSTARD	•	•	•	•
CARAMEL	•	•	•	•
LIGHT BLUE GREY	•	•	•	•
AQUAMARINE	•	•	•	•
VENETIAN RED	•	•	•	•
LEAD	•	•	•	•
ANTHRACITE	•	•	•	•
BLACK	•	•	•	•
LESSLESS RED only matt lacquer	•			

FINISHES



MILLERIGHE GLISS QUICK FRONT CHALK WHITE PEARL NATURAL DOOR FRAME, TRACK COVERING PROFILES BROWN ALUMINIUM DARK CARTAPAGLIA GLISS QUICK, GLISS WALK-IN FRONT

Millerighe dark finish available also for Gliss Walk-In

where specifically indicated in the pricelist

WHITE

ANTHRACITE